

# Cascade Health Alliance

# CAHPS® 5.0 Child Medicaid with Chronic Condition Summary Report

June 2018



### **Cascade Health Alliance**

# CAHPS® 5.0 Child Medicaid with Chronic Condition Summary Report June 2018

**Introduction.** Results from fielding the CAHPS® 5.0 Survey for Cascade Health Alliance (CHA) provide a comprehensive tool for assessing consumers' experiences with the Coordinated Care Organization (CCO). This report is designed to allow the CCO to look at summaries of members' experiences, using two types of presentation. First, this executive summary presents a brief description of the survey methodology, a graphic presentation of key results for rating questions and composites, and a sample disposition. Second, member responses are presented by question, including information about the response options used for scoring achievements. Appendices at the end of the report include a copy of the questionnaire and member responses to custom questions.

Assessing consumers' experience in this report is accomplished with the use of achievement scores and composite scores. Member responses to survey questions are summarized as achievement scores. Responses indicating a positive experience are labeled as achievements, and an achievement score is computed equal to the proportion of responses qualifying as achievements. The lower the achievement score, the greater the need for the CCO to improve. Composite scores are built from achievements for groups of survey items that make up broad domains of members' experience: Getting Needed Care, Getting Care Quickly, How Well Doctors Communicate, Customer Service, Shared Decision Making, Access to Specialized Services, Family-Centered Care: Personal Doctor Who Knows Child, and Coordination of Care.

**Results**. This report summarizes the findings of the child Medicaid with chronic conditions 5.0 CAHPS survey conducted for CHA. The survey instrument was comprised of the standard child Medicaid questions, with the addition of the Children with Chronic Conditions (CCC) measurement set and custom questions. Attempts were made to survey 450 member households from a population likely to have a child with a chronic condition. Member households were contacted by mail and telephone during the period January 9, 2018 through April 9, 2018, using a mixed-mode procedure. The survey procedure and standard questionnaire were developed jointly by the Agency for Healthcare Research and Quality and the National Committee for Quality Assurance (NCQA).

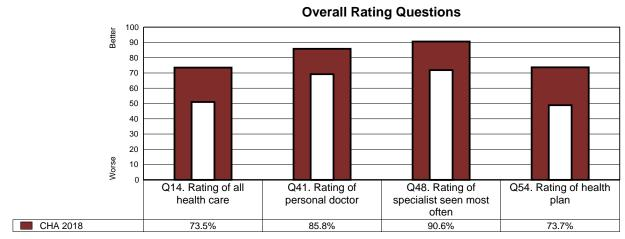
The survey drew as potential respondents the parents or caretakers of children under the age of 18 who were continuously enrolled in CHA for at least 6 months as of November 30, 2017, with no more than one enrollment gap of 45 days or less. From this sample frame, a random sample of 450 was drawn of children likely to have a chronic condition, based on claims or care encounters that met specific diagnostic or service criteria. The survey was offered in English and Spanish.

Questionnaires were considered complete if respondents did not answer "No" to Q1 and provided valid responses to at least three out of five key questions throughout the questionnaire, as per NCQA's completeness requirements. The questions required for completeness are Q3, Q30, Q45, Q49, and Q54. Complete interviews were obtained from 134 CHA members, and the response rate was 30.0%.

**Copyright Notice:** DataStat has created the format and organization of this report and retains that as its sole property, holds the copyright on that portion of the report and conveys no interest in that portion of the report. Users of this report expressly agree not to copy or otherwise disseminate the format or organization which are DataStat's sole property without DataStat's written permission.

### SUMMARY OF OVERALL RATING QUESTIONS

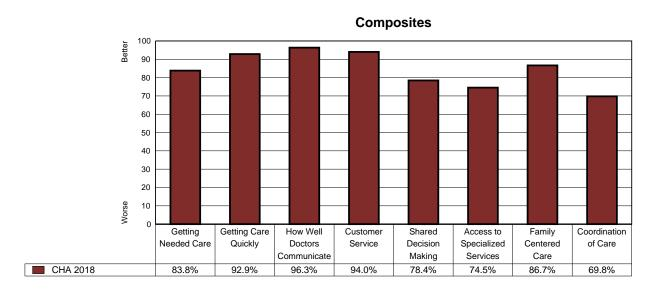
Four rating questions assess overall consumer satisfaction with health care, personal doctor, specialist seen most often, and health plan. Response options for overall rating questions range from 0 (worst) to 10 (best). In the table below, ratings of "8," "9," or "10" are considered achievements, and the achievement score is presented as the proportion of members whose response was an achievement. Alternate achievement scores are presented as hollow bars, showing only the response options "9" and "10" as achievements.



Note: Hollow portion of bar represents proportions giving a response of 9 or 10.

### SUMMARY OF COMPOSITES

A composite score is calculated for each of eight domains of member experience: Getting Needed Care, Getting Care Quickly, How Well Doctors Communicate, Customer Service, Shared Decision Making, Access to Specialized Services, Family-Centered Care: Personal Doctor Who Knows Child, and Coordination of Care. The composite scores provide a summary assessment of how the CCO performed across the domain. In the table below, proportions of positive responses are reported as achievement scores. A response of "Yes" is considered an achievement for the Shared Decision Making, Family-Centered Care: Personal Doctor Who Knows Child, and Coordination of Care composites. For all other composites, responses of "Usually" or "Always" are considered achievements.



# **Sample Disposition**

	CHA 2018
First mailing - sent	450
*First mailing - usable survey returned	58
Second mailing - sent	367
*Second mailing - usable survey returned	27
*Phone - usable surveys	49
Total - usable surveys	134
†Ineligible: According to population criteria‡	3
†Ineligible: Language barrier	0
†Ineligible: Deceased	0
Bad address and bad phone number	22
Refusal	20
Incomplete survey - mail or phone	5
Nonresponse - Unavailable by mail AND phone	266
Adjusted Response Rate	30.0%

<sup>\*</sup>Included in response rate numerator

Note: Adjusted Response Rate = Total Usable Surveys / Total Eligible Cases

<sup>†</sup>Excluded from adjusted response rate denominator

<sup>‡</sup>Population criteria: The designated respondent must be enrolled in the health plan and meet the age requirements of the survey methodology.

Q1. Our records show that your child is now in the Oregon Health Plan. Is that right?

	CHA 2018	
	N	%
Yes	132	100.0%
No	0	0.0%
Total	132	100.0%
Not Answered	2	

### Your Child's Health Care in the Last 6 Months

Q3. In the last 6 months, did your child have an illness, injury, or condition that needed care right away in a clinic, emergency room, or doctor's office?

	Г	CHA 2018	
		N	%
Yes		46	34.8%
No		86	65.2%
Total		132	100.0%
Not Answered		2	

Q4. In the last 6 months, when your child needed care right away, how often did your child get care as soon as he or she needed?

	CHA	CHA 2018	
	N	%	
Never	1	2.2%	
Sometimes	1	2.2%	
Usually	8	17.8%	
Always	35	77.8%	
Total	45	100.0%	
Not Answered	1		
Reporting Category	Getting Ca	Getting Care Quickly	
Achievement Score	95.	95.6%	

Q5. In the last 6 months, did you make any appointments for a check-up or routine care for your child at a doctor's office or clinic?

	CHA 2018	
	N	%
Yes	101	75.9%
No	32	24.1%
Total	133	100.0%
Not Answered	1	

### Your Child's Health Care in the Last 6 Months (continued)

Q6. In the last 6 months, when you made an appointment for a check-up or routine care for your child at a doctor's office or clinic, how often did you get an appointment as soon as your child needed?

	CHA 2	CHA 2018	
	N	%	
Never	0	0.0%	
● Sometimes	7	7.1%	
● Usually	31	31.6%	
ŌAlways	60	61.2%	
Total	98	100.0%	
Not Answered	3		
Reporting Category	Getting Care Quickly		
Achievement Score	92.9%		

Q7. In the last 6 months, not counting the times your child went to an emergency room, how many times did he or she go to a doctor's office or clinic to get health care?

	CHA 2018	
	N	%
None	29	21.8%
1 time	36	27.1%
2	29	21.8%
3	13	9.8%
4	12	9.0%
5 to 9	11	8.3%
10 or more times	3	2.3%
Total	133	100.0%
Not Answered	1	

Q8. In the last 6 months, did you and your child's doctor or other health provider talk about specific things you could do to prevent illness in your child?

	CHA	CHA 2018	
	N	%	
• Yes	74	71.8%	
No	29	28.2%	
Total	103	100.0%	
Not Answered	1		
Reporting Category	Singl	Single Items	
Achievement Score	71	71.8%	

### Your Child's Health Care in the Last 6 Months (continued)

Q9. In the last 6 months, how often did you have your questions answered by your child's doctor or other health providers?

	CHA 2	CHA 2018	
	N	%	
Never	2	1.9%	
● Sometimes	5	4.9%	
● Usually	29	28.2%	
Always	67	65.0%	
Total	103	100.0%	
Not Answered	1		
Reporting Category	Single Items		
Achievement Score	93.2%		

Q10. In the last 6 months, did you and your child's doctor or other health provider talk about starting or stopping a prescription medicine for your child?

		CHA 2018	
	N	%	
Yes	3	33.0%	
No	6	67.0%	
Total	10	100.0%	
Not Answered		1	

Q11. Did you and a doctor or other health provider talk about the reasons you might want your child to take a medicine?

	С	CHA 2018	
	N	%	
Yes	3:	3 97.1%	
● No		1 2.9%	
Total	34	4 100.0%	
Not Answered	(	)	
Reporting Category	Shared	Shared Decision Making	
Achievement Score		97.1%	

### Your Child's Health Care in the Last 6 Months (continued)

Q12. Did you and a doctor or other health provider talk about the reasons you might not want your child to take a medicine?

	CH/	CHA 2018	
	N	%	
Yes	20	58.8%	
●No	14	41.2%	
Total	34	100.0%	
Not Answered	0		
Reporting Category	Shared De	Shared Decision Making	
Achievement Score	58	58.8%	

Q13. When you talked about your child starting or stopping a prescription medicine, did a doctor or other health provider ask you what you thought was best for your child?

	CHA 2	CHA 2018	
	N	%	
● Yes	27	79.4%	
No	7	20.6%	
Total	34	100.0%	
Not Answered	0		
Reporting Category	Shared Decision Making		
Achievement Score	79.4%		

Q14. Using any number from 0 to 10, where 0 is the worst health care possible and 10 is the best health care possible, what number would you use to rate all your child's health care in the last 6 months?

	CHA 2	CHA 2018	
	N	%	
Worst health care possible	0	0.0%	
1	0	0.0%	
2	0	0.0%	
3	0	0.0%	
<u>4</u>	1	1.0%	
<u>5</u>	4	3.9%	
6	6	5.9%	
7	16	15.7%	
<u>8</u>	23	22.5%	
9	17	16.7%	
Best health care possible	35	34.3%	
Total	102	100.0%	
Not Answered	2		
Reporting Category	Ratir	ngs	
Rating (8, 9 and 10)	73.5	5%	

### Your Child's Health Care in the Last 6 Months (continued)

Q15. In the last 6 months, how often was it easy to get the care, tests, or treatment your child needed?

	CHA 2018	
	N	%
Never	0	0.0%
● Sometimes	12	11.7%
<b>○</b> Usually	39	37.9%
Always	52	50.5%
Total	103	100.0%
Not Answered	1	
Reporting Category	Getting Needed Care	
Achievement Score	88.3%	

Q16. Is your child now enrolled in any kind of school or daycare?

	ſ	CHA 2018	
		N	%
Yes		106	79.7%
No		27	20.3%
Total		133	100.0%
Not Answered		1	

Q17. In the last 6 months, did you need your child's doctor or other health provider to contact a school or daycare center about your child's health or health care?

	CH	CHA 2018	
	N	%	
Yes	13	12.5%	
No	91	87.5%	
Total	104	100.0%	
Not Answered	2		

Q18. In the last 6 months, did you get the help you needed from your child's doctor or other health provider in contacting your child's school or daycare?

	CHA 2018		
	N	%	
Yes	13	100.0%	
No	0	0.0%	
Total	13	100.0%	
Not Answered	0		
Reporting Category	Coordination of Care		
Achievement Score	100.0%		

### Specialized Services

Q19. Special medical equipment or devices include a walker, wheelchair, nebulizer, feeding tubes, or oxygen equipment. In the last 6 months, did you get or try to get any special medical equipment or devices for your child?

	CHA 2018	
	N	%
Yes	5	3.8%
No	128	96.2%
Total	133	100.0%
Not Answered	1	

Q20. In the last 6 months, how often was it easy to get special medical equipment or devices for your child?

		CHA 2018	
	N		%
Never		0	0.0%
● Sometimes		2	40.0%
● Usually		1	20.0%
Always		2	40.0%
Total		5	100.0%
Not Answered		0	
Reporting Category	Access to	Access to Specialized Services	
Achievement Score		60.0%	

Q21. Did anyone from your child's health plan, doctor's office, or clinic help you get special medical equipment or devices for your child?

	CHA 2	CHA 2018	
	N	%	
• Yes	2	40.0%	
● No	3	60.0%	
Total	5	100.0%	
Not Answered	0		
Reporting Category	Single	Single Items	
Achievement Score	40.0	40.0%	

Q22. In the last 6 months, did you get or try to get special therapy such as physical, occupational, or speech therapy for your child?

	C⊦	CHA 2018	
	N	%	
Yes	26	19.5%	
No	107	80.5%	
Total	133	100.0%	
Not Answered	1		

### Specialized Services (continued)

Q23. In the last 6 months, how often was it easy to get this therapy for your child?

	CHA 2	2018
	N	%
Never	1	4.0%
Sometimes	3	12.0%
<mark>⊃</mark> Usually	11	44.0%
Always	10	40.0%
Total	25	100.0%
Not Answered	1	
Reporting Category	Access to Specia	alized Services
Achievement Score	84.0%	

Q24. Did anyone from your child's health plan, doctor's office, or clinic help you get this therapy for your child?

	CHA 2018	
	N	%
• Yes	20	76.9%
No	6	23.1%
Total	26	100.0%
Not Answered	0	
Reporting Category	Single Items	
Achievement Score	76.9%	

Q25. In the last 6 months, did you get or try to get treatment or counseling for your child for an emotional, developmental, or behavioral problem?

	CH	CHA 2018	
	N	%	
Yes	40	29.9%	
No	94	70.1%	
Total	134	100.0%	
Not Answered	0		

# Specialized Services (continued)

Q26. In the last 6 months, how often was it easy to get this treatment or counseling for your child?

	CHA 2	CHA 2018	
	N	%	
● Never	3	7.5%	
● Sometimes	8	20.0%	
● Usually	11	27.5%	
Always	18	45.0%	
Total	40	100.0%	
Not Answered	0		
Reporting Category	Access to Speci	Access to Specialized Services	
Achievement Score	72.	72.5%	

Q27. Did anyone from your child's health plan, doctor's office, or clinic help you get this treatment or counseling for your child?

	CHA 2	CHA 2018	
	N	%	
Yes	13	32.5%	
●No	27	67.5%	
Total	40	100.0%	
Not Answered	0		
Reporting Category	Single	Single Items	
Achievement Score	32.5	32.5%	

Q28. In the last 6 months, did your child get care from more than one kind of health care provider or use more than one kind of health care service?

	CI	HA 2018
	N	%
Yes	37	28.0%
No	95	72.0%
Total	132	2 100.0%
Not Answered		

Q29. In the last 6 months, did anyone from your child's health plan, doctor's office, or clinic help coordinate your child's care among these different providers or services?

	CH	CHA 2018	
	N	%	
Yes	23	62.2%	
●No	14	37.8%	
Total	37	100.0%	
Not Answered	0		
Reporting Category	Coordin	Coordination of Care	
Achievement Score	6	62.2%	

### Your Child's Personal Doctor

Q30. A personal doctor is the one your child would see if he or she needs a checkup, has a health problem or gets sick or hurt. Does your child have a personal doctor?

	Γ	CHA 2018	
		N	%
Yes		125	94.0%
No		8	6.0%
Total		133	100.0%
Not Answered		1	

Q31. In the last 6 months, how many times did your child visit his or her personal doctor for care?

	CHA 2018	
	N	%
None	25	20.8%
1 time	41	34.2%
2	25	20.8%
3	14	11.7%
4	9	7.5%
5 to 9	5	4.2%
10 or more times	1	0.8%
Total	120	100.0%
Not Answered	5	

Q32. In the last 6 months, how often did your child's personal doctor explain things about your child's health in a way that was easy to understand?

	CHA 2	CHA 2018	
	N	%	
Never	1	1.1%	
Sometimes	1	1.1%	
Usually	15	15.8%	
● Always	78	82.1%	
Total	95	100.0%	
Not Answered	0		
Reporting Category	Commun	Communication	
Achievement Score	97.9	97.9%	

### Your Child's Personal Doctor (continued)

Q33. In the last 6 months, how often did your child's personal doctor listen carefully to you?

	CHA 2018	
	N	%
Never	0	0.0%
Sometimes	3	3.2%
<b>○</b> Usually	17	18.1%
Always	74	78.7%
Total	94	100.0%
Not Answered	1	
Reporting Category	Communication	
Achievement Score	96.8%	

Q34. In the last 6 months, how often did your child's personal doctor show respect for what you had to say?

	CHA	CHA 2018	
	N	%	
Never	0	0.0%	
Sometimes	2	2.1%	
Usually	13	13.7%	
Always	80	84.2%	
Total	95	100.0%	
Not Answered	0		
Reporting Category	Comm	Communication	
Achievement Score	97	97.9%	

Q35. Is your child able to talk with doctors about his or her health care?

		CHA 2018	
		N	%
Yes		54	56.8%
No		41	43.2%
Total		95	100.0%
Not Answered	_	0	

### Your Child's Personal Doctor (continued)

Q36. In the last 6 months, how often did your child's personal doctor explain things in a way that was easy for your child to understand?

	CHA 2018	
	N	%
Never	0	0.0%
● Sometimes	2	3.9%
● Usually	15	29.4%
Always	34	66.7%
Total	51	100.0%
Not Answered	3	
Reporting Category	Single Items	
Achievement Score	96.1%	

Q37. In the last 6 months, how often did your child's personal doctor spend enough time with your child?

	CHA 2	CHA 2018	
	N	%	
Never	0	0.0%	
Sometimes	7	7.4%	
Usually	23	24.2%	
Always	65	68.4%	
Total	95	100.0%	
Not Answered	0		
Reporting Category	Commur	Communication	
Achievement Score	92.6	92.6%	

Q38. In the last 6 months, did your child's personal doctor talk with you about how your child is feeling, growing, or behaving?

	CHA 2018	
	N	%
Yes	81	86.2%
●No	13	13.8%
Total	94	100.0%
Not Answered	1	
Reporting Category	Family Centered Care	
Achievement Score	86.2%	

Q39. In the last 6 months, did your child get care from a doctor or other health provider besides his or her personal doctor?

	CHA	CHA 2018	
	N	%	
Yes	42	44.2%	
No	53	55.8%	
Total	95	100.0%	
Not Answered	0	·	

### Your Child's Personal Doctor (continued)

Q40. In the last 6 months, how often did your child's personal doctor seem informed and up-to-date about the care your child got from these doctors or other health providers?

	CHA 2	CHA 2018	
	N	%	
Never	3	7.1%	
● Sometimes	5	11.9%	
● Usually	8	19.0%	
Always	26	61.9%	
Total	42	100.0%	
Not Answered	0		
Reporting Category	Single	Single Items	
Achievement Score	81.0%		

Q41. Using any number from 0 to 10, where 0 is the worst personal doctor possible and 10 is the best personal doctor possible, what number would you use to rate your child's personal doctor?

	CHA 2	CHA 2018	
	N	%	
Worst personal doctor possible	0	0.0%	
1	0	0.0%	
2	0	0.0%	
3	1	0.8%	
4	0	0.0%	
5	2	1.7%	
6	2	1.7%	
7	12	10.0%	
8	20	16.7%	
9	25	20.8%	
Best personal doctor possible	58	48.3%	
Total	120	100.0%	
Not Answered	5		
Reporting Category	Ratin	Ratings	
Rating (8, 9 and 10)	85.8	85.8%	

Q42. Does your child have any medical, behavioral, or other health conditions that have lasted for more than 3 months?

	_ C⊢	CHA 2018	
	N	%	
Yes	61	50.0%	
No	61	50.0%	
Total	122	100.0%	
Not Answered	3		

### Your Child's Personal Doctor (continued)

Q43. Does your child's personal doctor understand how these medical, behavioral, or other health conditions affect your child's day-to-day life?

	CHA 2	CHA 2018	
	N	%	
• Yes	52	91.2%	
● No	5	8.8%	
Total	57	100.0%	
Not Answered	4		
Reporting Category	Family Centered Care		
Achievement Score	91.2	91.2%	

Q44. Does your child's personal doctor understand how your child's medical, behavioral, or other health conditions affect your family's day-to-day life?

	CHA 2	CHA 2018	
	N	%	
• Yes	50	82.0%	
No	11	18.0%	
Total	61	100.0%	
Not Answered	0		
Reporting Category	Family Centered Care		
Achievement Score	82.0%		

### Getting Health Care From Specialists

Q45. Specialists are doctors like surgeons, heart doctors, allergy doctors, skin doctors, and other doctors who specialize in one area of health care. In the last 6 months, did you make any appointments for your child to see a specialist?

	CHA 2018	
	N	%
Yes	38	28.6%
No	95	71.4%
Total	133	100.0%
Not Answered	1	

### Getting Health Care From Specialists (continued)

Q46. In the last 6 months, how often did you get an appointment for your child to see a specialist as soon as you needed?

	CHA 2018	
	N	%
Never	4	10.5%
Sometimes	6	15.8%
○ Usually	8	21.1%
Always	20	52.6%
Total	38	100.0%
Not Answered	0	
Reporting Category	Getting Needed Care	
Achievement Score	73.7%	

Q47. How many specialists has your child seen in the last 6 months?

	CHA	CHA 2018	
	N	%	
None	6	15.8%	
1 specialist	19	50.0%	
2	9	23.7%	
3	4	10.5%	
4	0	0.0%	
5 or more specialists	0	0.0%	
Total	38	100.0%	
Not Answered	0		

Q48. We want to know your rating of the specialist your child saw most often in the last 6 months. Using any number from 0 to 10, where 0 is the worst specialist possible and 10 is the best specialist possible, what number would you use to rate that specialist?

	CHA 2018	
	N	%
Worst specialist possible	0	0.0%
1	0	0.0%
$\overline{2}$	0	0.0%
3	1	3.1%
4	0	0.0%
5	0	0.0%
6	1	3.1%
7	1	3.1%
8	6	18.8%
9	7	21.9%
Best specialist possible	16	50.0%
<u>Total</u>	32	100.0%
Not Answered	0	
Reporting Category	Ratings	
Rating (8, 9 and 10)	90.6%	

### Your Child's Health Plan

Q49. In the last 6 months, did you get information or help from customer service at your child's health plan?

		CHA 2018	
	N		%
Yes		25	18.9%
No		107	81.1%
Total		132	100.0%
Not Answered		2	

Q50. In the last 6 months, how often did customer service at your child's health plan give you the information or help you needed?

	CHA 2	CHA 2018	
	N	%	
Never	0	0.0%	
Sometimes	3	12.0%	
Usually	9	36.0%	
Always	13	52.0%	
Total	25	100.0%	
Not Answered	0		
Reporting Category	Customer Service		
Achievement Score	88.0%		

Q51. In the last 6 months, how often did customer service staff at your child's health plan treat you with courtesy and respect?

	CHA 2	CHA 2018	
	N	%	
Never	0	0.0%	
● Sometimes	0	0.0%	
● Usually	3	12.0%	
Always	22	88.0%	
Total	25	100.0%	
Not Answered	0		
Reporting Category	Customer Service		
Achievement Score	100.0%		

Q52. In the last 6 months, did your child's health plan give you any forms to fill out?

	CI	CHA 2018	
	N	%	
Yes	26	19.8%	
No	105	80.2%	
Total	131	100.0%	
Not Answered	3		

### Your Child's Health Plan (continued)

PQ53. In the last 6 months, how often were the forms from your child's health plan easy to fill out? [NOTE: Response of 'Always' padded with Q52 = 'No', based on NCQA scoring guidelines.]

	CH	CHA 2018	
	N	%	
Never	2	1.5%	
Sometimes	4	3.1%	
Usually	6	4.6%	
Always	119	90.8%	
Total	131	100.0%	
Not Answered	0		
Reporting Category	Sir	Single Items	
Achievement Score	,	95.4%	

Q54. Using any number from 0 to 10, where 0 is the worst health plan possible and 10 is the best health plan possible, what number would you use to rate your child's health plan?

	CHA	CHA 2018	
	N	%	
● Worst health plan possible	0	0.0%	
<u>1</u>	0	0.0%	
2	0	0.0%	
3	2	1.5%	
<b>a</b> 4	1	0.8%	
<b>●</b> 5	10	7.5%	
<b>6</b>	4	3.0%	
7	18	13.5%	
8	33	24.8%	
<del>)</del> 9	20	15.0%	
Best health plan possible	45	33.8%	
Total	133	100.0%	
Not Answered	1		
Reporting Category	Ra	tings	
Rating (8, 9 and 10)	73	.7%	

### **Prescription Medicines**

Q55. In the last 6 months, did you get or refill any prescription medicines for your child?

	[	CHA 2018	
		N	%
Yes		72	53.7%
No		62	46.3%
Total		134	100.0%
Not Answered		0	

### Prescription Medicines (continued)

Q56. In the last 6 months, how often was it easy to get prescription medicines for your child through his or her health plan?

	CHA 2	CHA 2018	
	N	%	
Never	0	0.0%	
Sometimes	13	18.1%	
● Usually	17	23.6%	
Always	42	58.3%	
Total	72	100.0%	
Not Answered	0		
Reporting Category	Single Items		
Achievement Score	81.9	9%	

Q57. Did anyone from your child's health plan, doctor's office, or clinic help you get your child's prescription medicines?

	CHA 2018	
	N	%
● Yes	36	50.7%
● No	35	49.3%
Total	71	100.0%
Not Answered	1	
Reporting Category	Single Items	
Achievement Score	50.7%	

### **About Your Child and You**

Q58. In general, how would you rate your child's overall health?

	CHA 2018	
	N	%
D Excellent	42	31.6%
Very good	37	27.8%
Good	41	30.8%
Fair	11	8.3%
Poor	2	1.5%
Total	133	100.0%
Not Answered	1	
Reporting Category	Single Items	
Achievement Score	59.4%	

### About Your Child and You (continued)

### Q59. In general, how would you rate your child's overall mental or emotional health?

	CHA 2018	
	N	%
Excellent	31	23.3%
● Very good	36	27.1%
Good	40	30.1%
● Fair	23	17.3%
Poor	3	2.3%
Total	133	100.0%
Not Answered	1	
Reporting Category	Single I	tems
Achievement Score	50.4	%

### Q60. Does your child currently need or use medicine prescribed by a doctor (other than vitamins)?

		CHA 2018	
	1	ı	%
Yes		53	39.8%
No		80	60.2%
Total		133	100.0%
Not Answered		1	

### Q61. Is this because of any medical, behavioral, or other health condition?

	CH	CHA 2018	
	N	%	
Yes	49	92.5%	
No	4	7.5%	
Total	53	100.0%	
Not Answered	0		

### Q62. Is this a condition that has lasted or is expected to last for at least 12 months?

	CH/	CHA 2018	
	N	%	
Yes	49	100.0%	
No	0	0.0%	
Total	49	100.0%	
Not Answered	0		

### About Your Child and You (continued)

Q63. Does your child need or use more medical care, more mental health services, or more educational services than is usual for most children of the same age?

	ĺ	CHA 2018	
		N	%
Yes		48	36.4%
No		84	63.6%
Total		132	100.0%
Not Answered		2	

Q64. Is this because of any medical, behavioral, or other health condition?

	CH	CHA 2018	
	N	%	
Yes	45	95.7%	
No	2	4.3%	
Total	47	100.0%	
Not Answered	1		

Q65. Is this a condition that has lasted or is expected to last for at least 12 months?

	CHA 2018	
	N	%
Yes	45	100.0%
No	0	0.0%
Total	45	100.0%
Not Answered	0	

Q66. Is your child limited or prevented in any way in his or her ability to do the things most children of the same age can do?

	CHA 2018	
	N	%
Yes	35	26.5%
No	97	73.5%
Total	132	100.0%
Not Answered	2	

Q67. Is this because of any medical, behavioral, or other health condition?

	CI	CHA 2018	
	N	%	
Yes	33	94.3%	
No	2	5.7%	
Total	35	100.0%	
Not Answered	0		

### About Your Child and You (continued)

### Q68. Is this a condition that has lasted or is expected to last for at least 12 months?

		CHA 2018	
	N	1	%
Yes		32	97.0%
No		1	3.0%
Total		33	100.0%
Not Answered		0	·

### Q69. Does your child need or get special therapy such as physical, occupational, or speech therapy?

	CH	CHA 2018	
	N	%	
Yes	32	24.2%	
No	100	75.8%	
Total	132	100.0%	
Not Answered	2		

### Q70. Is this because of any medical, behavioral, or other health condition?

	CH	CHA 2018	
	N	%	
Yes	21	65.6%	
No	11	34.4%	
Total	32	100.0%	
Not Answered	0		

### Q71. Is this a condition that has lasted or is expected to last for at least 12 months?

	CHA 2018	
	N	%
Yes	21	100.0%
No	0	0.0%
Total	21	100.0%
Not Answered	0	

# Q72. Does your child have any kind of emotional, developmental, or behavioral problem for which he or she needs or gets treatment or counseling?

	C⊦	CHA 2018	
	N	%	
Yes	51	38.3%	
No	82	61.7%	
Total	133	100.0%	
Not Answered	1		

### About Your Child and You (continued)

### Q73. Has this problem lasted or is it expected to last for at least 12 months?

	CHA 2018	
	N	%
Yes	47	94.0%
No	3	6.0%
Total	50	100.0%
Not Answered	1	

### NQ74. What is your child's age?

	CHA 2018	
	N	%
Less than 1 year old	1	0.8%
1 to 2 years old	15	11.4%
3 to 4 years old	20	15.2%
5 to 7 years old	16	12.1%
8 to 10 years old	17	12.9%
11 to 13 years old	27	20.5%
14 to 18 years old	36	27.3%
Total	132	100.0%
Not Answered	2	

### Q75. Is your child male or female?

		CHA 2018	
	1	N	%
Male		67	50.4%
Female		66	49.6%
Total		133	100.0%
Not Answered		1	

### Q76. Is your child of Hispanic or Latino origin or descent?

	CHA 2018	
	N	%
Yes, Hispanic or Latino	39	29.5%
No, Not Hispanic or Latino	93	70.5%
Total	132	100.0%
Not Answered	2	

### About Your Child and You (continued)

### Q77.1. What is your child's race? Response: White.

	Г	CHA 2018	
		N	%
Yes		112	100.0%
Total		112	100.0%
Not Answered		22	

### Q77.2. What is your child's race? Response: Black or African-American.

	CHA 2018	
	N	%
Yes	3	100.0%
Total	3	100.0%
Not Answered	131	

### Q77.3. What is your child's race? Response: Asian.

	ĺ	CHA 2018	
		N	%
Yes		2	100.0%
Total		2	100.0%
Not Answered		132	_

### Q77.4. What is your child's race? Response: Native Hawaiian or other Pacific Islander.

	CH	CHA 2018	
	N	%	
Yes	2	100.0%	
Total	2	100.0%	
Not Answered	132		

### Q77.5. What is your child's race? Response: American Indian or Alaska Native.

	CHA 2018	
	N	%
Yes	20	100.0%
Total	20	100.0%
Not Answered	114	

### About Your Child and You (continued)

### Q77.6. What is your child's race? Response: Other.

		CHA 2018	
		N	%
Yes		11	100.0%
Total		11	100.0%
Not Answered	-	123	

### Q78. What is your age?

	CHA	2018
	N	%
Under 18	4	3.0%
18 to 24	8	6.0%
25 to 34	37	27.8%
35 to 44	44	33.1%
45 to 54	23	17.3%
55 to 64	9	6.8%
65 to 74	8	6.0%
75 or older	0	0.0%
Total	133	100.0%
Not Answered	1	

### Q79. Are you male or female?

	CHA 2018	
	N	%
Male	9	6.8%
Female	124	93.2%
Total	133	100.0%
Not Answered	1	-

### Q80. What is the highest grade or level of school that you have completed?

	CHA 2018 N %	
8th grade or less	7	5.3%
Some high school but did not graduate	10	7.5%
High school graduate or GED	37	27.8%
Some college or 2-year degree	57	42.9%
4-year college graduate	16	12.0%
More than 4-year college degree	6	4.5%
Total	133	100.0%
Not Answered	1	

### About Your Child and You (continued)

### Q81. How are you related to the child?

	CHA 2018	
	N	%
Mother or father	111	84.7%
Grandparent	10	7.6%
Aunt or uncle	1	0.8%
Older brother or sister	0	0.0%
Other relative	0	0.0%
Legal guardian	8	6.1%
Someone else	1	0.8%
Total	131	100.0%
Not Answered	3	

### Q82. Did someone help you complete this survey? [NOTE: Asked in mail survey only.]

	CHA 2018	
	N	%
Yes	1	1.2%
No	83	98.8%
Total	84	100.0%
Not Answered	50	

### Q83.1. How did that person help you? Response: Read the questions to me.

	Ch	CHA 2018	
	N	%	
Yes	0	0.0%	
Total	0	100.0%	
Not Answered	1		

### Q83.2. How did that person help you? Response: Wrote down the answers I gave.

	CHA 2018	
	N	%
Yes	0	0.0%
Total	0	100.0%
Not Answered	1	

### Q83.3. How did that person help you? Response: Answered the questions for me.

	CH	CHA 2018	
	N	%	
Yes	0	0.0%	
Total	0	100.0%	
Not Answered	1		

### About Your Child and You (continued)

Q83.4. How did that person help you? Response: Translated the questions into my language.

	CHA 2018	
	N	%
Yes	1	100.0%
Total	1	100.0%
Not Answered	0	_

Q83.5. How did that person help you? Response: Helped in some other way.

	CHA 2018	
	N	%
Yes	0	0.0%
Total	0	100.0%
Not Answered	1	

Q31a. In the last 6 months, how often did you have a hard time speaking with or understanding your child's personal doctor because you spoke different languages?

	CHA 2018	
	N	%
Never	88	92.6%
Sometimes	6	6.3%
Usually	1	1.1%
Always	0	0.0%
Total	95	100.0%
Not Answered	0	
Reporting Category	Supplemental Items	
Achievement Score	98.9%	

### Access to Dental Care

Q57a. A regular dentist is one your child would go to for check-ups and cleanings or when he or she has a cavity or tooth pain. Does your child have a regular dentist?

	Г	CHA 2018	
		N	%
Yes		107	79.9%
No		27	20.1%
Total		134	100.0%
Not Answered		0	

Q57b. In the last 6 months, did your child go to a dentist's office or clinic for care?

	С	CHA 2018	
	N	%	
Yes	86	64.2%	
No	48	35.8%	
Total	134	100.0%	
Not Answered	(	)	

### Access to Dental Care (continued)

Q57c. In the last 6 months, how often did the dentists or dental staff explain what they were doing while treating your child?

	CHA 2018	
	N	%
Never	0	0.0%
● Sometimes	3	3.6%
Usually	15	17.9%
Always	66	78.6%
Total	84	100.0%
Not Answered	2	
Reporting Category	Supplemental Items	
Achievement Score	96.4%	

Q57d. In the last 6 months, if your child needed to see a dentist right away because of a dental emergency, how often did he or she get to see a dentist as soon as you wanted?

	CHA 2	018
	N	%
Never	12	17.4%
Sometimes	11	15.9%
Usually	21	30.4%
Always	25	36.2%
Did not have a dental emergency	61	
Total	69	100.0%
Not Answered	4	
Reporting Category	Supplemen	tal Items
Achievement Score	66.7	%

### Access to Dental Care (continued)

Q57e. Using any number from 0 to 10, where 0 is extremely difficult and 10 is extremely easy, what number would you use to rate how easy it was for you to find a dentist for your child?

CHA	CHA 2018	
N	%	
5	3.9%	
2	1.6%	
1	0.8%	
4	3.1%	
2	1.6%	
9	7.0%	
5	3.9%	
11	8.6%	
21	16.4%	
20	15.6%	
48	37.5%	
128	100.0%	
6		
Suppleme	ntal Items	
69.	5%	
	N 5 2 1 1 4 2 9 5 11 21 20 48 128	

### Kindergarten Readiness

Q83a. Is your child between the ages of 3 and 5 years old?

	Г	CHA 2018	
		N	%
Yes		28	21.5%
No		102	78.5%
Total		130	100.0%
Not Answered		4	_

Q83b. When he or she is paying attention, how often can this child follow instructions to complete a simple task?

	CHA	2018
	N	%
All of the time	6	22.2%
Most of the time	15	55.6%
Some of the time	6	22.2%
None of the time	0	0.0%
Total	27	100.0%
Not Answered	1	

### Kindergarten Readiness (continued)

### Q83c. How often does this child play well with others?

	CHA 2018	
	N	%
All of the time	9	33.3%
Most of the time	15	55.6%
Some of the time	2	7.4%
None of the time	1	3.7%
Total	27	100.0%
Not Answered	1	·

### Q83d. How often can this child calm down when excited or all wound up?

	CHA 2018	
	N	%
All of the time	6	22.2%
Most of the time	14	51.9%
Some of the time	7	25.9%
None of the time	0	0.0%
Total	27	100.0%
Not Answered	1	

### Q83e. How often does this child lose control of his or her temper when things do not go his or her way?

	CHA	2018
	N	%
All of the time	0	0.0%
Most of the time	3	11.1%
Some of the time	24	88.9%
None of the time	0	0.0%
Total	27	100.0%
Not Answered	1	

# Q83f. In the past 6 months, were you ever asked to keep your child home from any child care or preschool because of their behavior (things like hitting, kicking, biting, tantrums or disobeying)?

	CHA 2	2018
	N	%
This child did not attend childcare or preschool	7	
No	20	100.0%
Yes - picked my child up early on one or more days	0	0.0%
Yes - kept my child home for one full day or more	0	0.0%
Yes - permanently was told my child could no longer attend	0	0.0%
Total	20	100.0%
Not Answered	1	





Your privacy is protected. All information that would let someone identify you or your family will be kept private. The research staff will not share your personal information with anyone without your OK.

You may choose to answer this survey or not. If you choose not to, this will not affect the benefits your child gets. You may notice a number on the cover of this survey. This number is ONLY used to let us know if you returned the survey so we don't have to send you reminders.

If you want to know more about this study, please call 1-888-506-5136 (or, for the hearingimpaired, call 1-888-631-2097).

### SURVEY INSTRUCTIONS

>	Please be sure to fill the response circle completely. Use only black or blue ink or dark
	pencil to complete the survey.

Correct Mark

- > You are sometimes told to skip over some questions in the survey. When this happens you will see an arrow with a note that tells you what question to answer next, like this:
  - Yes → Go to Question 1 O No

## START HERE $\Psi$

Please answer the questions for the child listed on the envelope. Please do not answer for any other children.

1. Our records show that your child is now in the Oregon Health Plan. Is that right?

01

- Yes → Go to Question 3 O No
- 2. What is the name of your child's health plan? (Please print)

# YOUR CHILD'S HEALTH CARE IN THE LAST 6 MONTHS

These questions ask about your child's health care. Do <u>not</u> include care your child got when he or she stayed overnight in a hospital. Do <u>not</u> include the times your child went for dental care visits.

- 3. In the last 6 months, did your child have an illness, injury, or condition that needed care right away in a clinic, emergency room, or doctor's office?
  - O Yes
  - O No → Go to Question 5
- 4. In the last 6 months, when your child needed care right away, how often did your child get care as soon as he or she needed?
  - O Never
  - O Sometimes
  - O Usually
  - O Always
- 5. In the last 6 months, did you make any appointments for a <u>check-up or routine care</u> for your child at a doctor's office or clinic?
  - O Yes
  - O No → Go to Question 7
- 6. In the last 6 months, when you made an appointment for a <a href="mailto:check-up or routine care">check-up or routine care</a> for your child at a doctor's office or clinic, how often did you get an appointment as soon as your child needed?
  - O Never
  - O Sometimes
  - O Usually
  - O Always

- 7. In the last 6 months, <u>not</u> counting the times your child went to an emergency room, how many times did he or she go to a doctor's office or clinic to get health care?
  - O None → Go to Question 16
  - O 1 time
  - 0 2
  - 0 3
  - O 4 O 5 to 9
  - O 10 or more times
- 8. In the last 6 months, did you and your child's doctor or other health provider talk about specific things you could do to prevent illness in your child?
  - O Yes
  - O No
- 9. In the last 6 months, how often did you have your questions answered by your child's doctor or other health providers?
  - O Never
  - O Sometimes
  - O Usually
  - O Always
- 10. In the last 6 months, did you and your child's doctor or other health provider talk about starting or stopping a prescription medicine for your child?
  - O Yes
  - O No → Go to Question 14
- 11. Did you and a doctor or other health provider talk about the reasons you might want your child to take a medicine?
  - O Yes
  - O No

12.	Did you and a doctor or other health provider talk about the reasons you might <u>not</u> want your child to take a medicine?	17.	In the last 6 months, did you need your child's doctor or other health provider to contact a school or daycare center about your child's health or health care?
	O Yes O No		<ul><li>○ Yes</li><li>○ No → Go to Question 19</li></ul>
13.	When you talked about your child starting or stopping a prescription medicine, did a doctor or other health provider ask you what you thought was best for your child?	18.	In the last 6 months, did you get the help you needed from your child's doctor or other health provider in contacting your child's school or daycare?
	O Yes O No		O Yes O No
14.	Using any number from 0 to 10, where 0 is the worst health care possible		
	and 10 is the best health care possible, what number would you use		SPECIALIZED SERVICES
	to rate all your child's health care in the last 6 months?	19.	Special medical equipment or devices include a walker, wheelchair,
	0 0 0 0 0 0 0 0 0 0 0 0 0 0 0 0 0 0 0		nebulizer, feeding tubes, or oxygen equipment.
	Worst Health Care Possible Care Possible		In the last 6 months, did you get or try to get any special medical equipment or devices for your child?
15.	In the last 6 months, how often was it easy to get the care, tests, or treatment your child needed?		O Yes O No → Go to Question 22
	<ul><li>Never</li><li>Sometimes</li><li>Usually</li><li>Always</li></ul>	20.	In the last 6 months, how often was it easy to get special medical equipment or devices for your child?
16.	Is your child now enrolled in any kind of school or daycare?		O Never O Sometimes O Usually
	<ul><li>○ Yes</li><li>○ No → Go to Question 19</li></ul>	21.	O Always  Did anyone from your child's health plan, doctor's office, or clinic help you get special medical equipment or devices for your child?
			O Yes O No

22.	In the last 6 months, did you get or try to get special therapy such as physical, occupational, or speech therapy for your child?	28.	In the last 6 months, did your child get care from more than one kind of health care provider or use more than one kind of health care service?
	<ul><li>○ Yes</li><li>○ No → Go to Question 25</li></ul>		<ul><li>○ Yes</li><li>○ No → Go to Question 30</li></ul>
23.	easy to get this therapy for your child?	29.	In the last 6 months, did anyone from your child's health plan, doctor's office, or clinic help coordinate your child's care among these different
	<ul><li>Never</li><li>Sometimes</li><li>Usually</li><li>Always</li></ul>		<ul><li>providers or services?</li><li>Yes</li><li>No</li></ul>
24.	Did anyone from your child's health plan, doctor's office, or clinic help you get this therapy for your child?	YOU	JR CHILD'S PERSONAL DOCTOR
	O Yes O No	30.	A personal doctor is the one your child would see if he or she needs a checkup, has a health problem or
25.	to get treatment or counseling for your child for an emotional, developmental, or behavioral		gets sick or hurt. Does your child have a personal doctor?  ○ Yes ○ No → Go to Question 45
	problem?  ○ Yes  ○ No → Go to Question 28	31.	In the last 6 months, how many times did your child visit his or her personal doctor for care?
26.	In the last 6 months, how often was it easy to get this treatment or counseling for your child?		<ul> <li>○ None → Go to Question 41</li> <li>○ 1 time</li> <li>○ 2</li> </ul>
	<ul><li>Never</li><li>Sometimes</li><li>Usually</li><li>Always</li></ul>		<ul><li>3</li><li>4</li><li>5 to 9</li><li>10 or more times</li></ul>
27.	Did anyone from your child's health plan, doctor's office, or clinic help you get this treatment or counseling for your child?	31a.	In the last 6 months, how often did you have a hard time speaking with or understanding your child's personal doctor because you spoke different languages?
	O Yes O No		<ul><li>Never</li><li>Sometimes</li><li>Usually</li><li>Always</li></ul>
_		I	•

•		1	
32.	In the last 6 months, how often did your child's personal doctor explain things about your child's health in a way that was easy to understand?	37.	In the last 6 months, how often did your child's personal doctor spend enough time with your child?  O Never
	<ul><li>Never</li><li>Sometimes</li><li>Usually</li><li>Always</li></ul>		O Sometimes O Usually O Always
33.	In the last 6 months, how often did your child's personal doctor listen carefully to you?	38.	In the last 6 months, did your child's personal doctor talk with you about how your child is feeling, growing, or behaving?
	<ul><li>Never</li><li>Sometimes</li><li>Usually</li></ul>		O Yes O No
34.	O Always	39.	In the last 6 months, did your child get care from a doctor or other health provider besides his or her personal doctor?
	<ul><li>Never</li><li>Sometimes</li></ul>		<ul><li>O Yes</li><li>O No → Go to Question 41</li></ul>
	O Usually O Always	40.	In the last 6 months, how often did your child's personal doctor seem informed and up-to-date about the
35.	Is your child able to talk with doctors about his or her health care?		care your child got from these doctors or other health providers?
	<ul><li>O Yes</li><li>O No → Go to Question 37</li></ul>		O Never O Sometimes

41. Using any number from 0 to 10, where 0 is the worst personal doctor possible and 10 is the best personal doctor possible, what number would you use to rate your child's personal doctor?

O Always

0	0	0	0	0	0	0	0	0	0	0
0	1	2	3	4	5	6	7	8	9	10
Worst Personal					Best Personal					
Doctor Possible					Doctor Possible					

36. In the last 6 months, how often did

child to understand?

O Never

O Usually

O Always

O Sometimes

your child's personal doctor explain things in a way that was easy for your

42.	Does your child have any medical, behavioral, or other health conditions that have lasted for more than <u>3</u> months?	46.	In the last 6 months, how often did you get an appointment for your child to see a specialist as soon as you needed?			
43.	<ul> <li>○ Yes</li> <li>○ No → Go to Question 45</li> <li>Does your child's personal doctor understand how these medical,</li> </ul>		<ul><li>Never</li><li>Sometimes</li><li>Usually</li><li>Always</li></ul>			
	behavioral, or other health conditions affect your child's day-to-day life?	47.	How many specialists has your child seen in the last 6 months?			
	O Yes O No		<ul> <li>O None → Go to Question 49</li> <li>O 1 specialist</li> <li>O 2</li> </ul>			
44.	Does your child's personal doctor understand how your child's medical, behavioral, or other health conditions affect your <u>family's</u> day-to-day life?		O 3 O 4 O 5 or more specialists			
O Yes O No		48.	We want to know your rating of the specialist your child saw most often in the last 6 months. Using any number from 0 to 10, where 0 is the worst specialist possible and 10 is			
	GETTING HEALTH CARE FROM SPECIALISTS		the best specialist possible, what number would you use to rate that specialist?			
When you answer the next questions, do not include dental visits or care your child got when he or she stayed overnight in a hospital.			O O O O O O O O O O O O O O O O O O O			
45.	Specialists are doctors like surgeons, heart doctors, allergy doctors, skin		YOUR CHILD'S HEALTH PLAN			
	doctors, and other doctors who specialize in one area of health care.  In the last 6 months, did you make any appointments for your child to see a specialist?  ○ Yes ○ No → Go to Question 49		The next questions ask about your experience with your child's health plan.  49. In the last 6 months, did you get information or help from customer service at your child's health plan?  ○ Yes ○ No → Go to Question 52			

	6 months, how often did		PR
health pla	service at your child's n give you the information u needed?	55.	In t
O Never O Someti O Usually O Always	,		) ()
customer	6 months, how often did service staff at your child's n treat you with courtesy ct?	56.	In teas
<ul><li>Never</li><li>Someti</li><li>Usually</li><li>Always</li></ul>	mes		0000
- /ayo		57.	Dic

52. In the last 6 months, did your child's health plan give you any forms to fill out?

57. Did anyone from plan, doctor's of you get your child medicines?

○ Yes○ No → Go to Question 54

53. In the last 6 months, how often were the forms from your child's health plan easy to fill out?

O NeverO SometimesO UsuallyO Always

54. Using any number from 0 to 10, where 0 is the worst health plan possible and 10 is the best health plan possible, what number would you use to rate your child's health plan?

### **PRESCRIPTION MEDICINES**

55. In the last 6 months, did you get or refill any prescription medicines for your child?

O YesO No → Go to Question 57a

56. In the last 6 months, how often was it easy to get prescription medicines for your child through his or her health plan?

O NeverO SometimesO UsuallyO Always

57. Did anyone from your child's health plan, doctor's office, or clinic help you get your child's prescription medicines?

O Yes O No

### **ACCESS TO DENTAL CARE**

57a. A regular dentist is one your child would go to for check-ups and cleanings or when he or she has a cavity or tooth pain. Does your child have a regular dentist?

O Yes O No

57b. In the last 6 months, did your child go to a dentist's office or clinic for care?

O YesO No → Go to Question 57d

57c.	In the last 6 months, how often did the dentists or dental staff explain what they were doing while treating your child?  O Never O Sometimes O Usually	59.	In general, how would you rate your child's overall mental or emotional health?  O Excellent O Very good O Good O Fair
57d.	O Always	60.	O Poor
	O Sometimes O Usually O Always O My child did not have a dental emergency in the last 6 months	61.	Is this because of any medical, behavioral, or other health condition?  ○ Yes ○ No → Go to Question 63
57e.	Using any number from 0 to 10, where 0 is extremely difficult and 10 is extremely easy, what number would you use to rate how easy it was for you to find a dentist for your child?	62.	Is this a condition that has lasted or is expected to last for at least 12 months?  O Yes O No
	O O O O O O O O O O O O O O O O O O O		Does your child need or use more medical care, more mental health services, or more educational services than is usual for most children of the same age?
ABOUT YOUR CHILD AND YOU			<ul><li>○ Yes</li><li>○ No → Go to Question 66</li></ul>
58.	In general, how would you rate your child's overall health?  O Excellent O Very good O Good O Fair	64.	
	O Poor		Is this a condition that has lasted or is expected to last for at least 12 months?  O Yes O No

80

66.	Is your child limited or prevented in any way in his or her ability to do the things most children of the same age can do?  O Yes	73.	Has this problem lasted or is it expected to last for at least 12 months?  O Yes O No		
67.	○ No → Go to Question 69 Is this because of any medical, behavioral, or other health condition?	74.	What is your child's age?  O Less than 1 year old		
	<ul> <li>○ Yes</li> <li>○ No → Go to Question 69</li> </ul>		YEARS OLD (write in)		
68.	Is this a condition that has lasted or is expected to last for at least 12 months?  O Yes	75.	Is your child male or female?  O Male O Female		
	O No	76.	Is your child of Hispanic or Latino origin or descent?		
69.	Does your child need or get special therapy such as physical, occupational, or speech therapy?		<ul><li>Yes, Hispanic or Latino</li><li>No, Not Hispanic or Latino</li></ul>		
	<ul><li>O Yes</li><li>O No → Go to Question 72</li></ul>	77.	What is your child's race? Mark one or more.		
70.	Is this because of any medical, behavioral, or other health condition?  ○ Yes ○ No → Go to Question 72		<ul> <li>White</li> <li>Black or African-American</li> <li>Asian</li> <li>Native Hawaiian or other Pacific Islander</li> </ul>		
71.			O American Indian or Alaska Native O Other (Please print)		
	O Yes O No	78.	What is <u>your</u> age?		
72.	Does your child have any kind of emotional, developmental, or behavioral problem for which he or she needs or gets treatment or counseling?		<ul> <li>Under 18</li> <li>18 to 24</li> <li>25 to 34</li> <li>35 to 44</li> <li>45 to 54</li> <li>55 to 64</li> <li>65 to 74</li> </ul>		
	<ul><li>O Yes</li><li>O No → Go to Question 74</li></ul>		O 75 or older		

### 79. Are you male or female?

- O Male
- O Female

# 80. What is the highest grade or level of school that you have completed?

- O 8th grade or less
- O Some high school, but did not graduate
- O High school graduate or GED
- O Some college or 2-year degree
- O 4-year college graduate
- O More than 4-year college degree

### 81. How are you related to the child?

- O Mother or father
- O Grandparent
- O Aunt or uncle
- O Older brother or sister
- O Other relative
- O Legal guardian
- O Someone else

# 82. Did someone help you complete this survey?

- O Yes → Go to Question 83
- O No → Go to Question 83a

# 83. How did that person help you? Mark one or more.

- O Read the questions to me
- O Wrote down the answers I gave
- O Answered the questions for me
- O Translated the questions into my language
- O Helped in some other way (Please print)

### KINDERGARTEN READINESS

# 83a. Is your child between the ages of 3 and 5 years old?

- Yes → Go to Question 83b
- No → Thank you. Please return the completed survey in the postage-paid envelope.
- 83b. When he or she is paying attention, how often can this child follow instructions to complete a simple task?
  - O All of the time
  - O Most of the time
  - O Some of the time
  - O None of the time

# 83c. How often does this child play well with others?

- O All of the time
- O Most of the time
- O Some of the time
- O None of the time

# 83d. How often can this child calm down when excited or all wound up?

- O All of the time
- O Most of the time
- O Some of the time
- O None of the time

# 83e. How often does this child lose control of his or her temper when things do not go his or her way?

- O All of the time
- O Most of the time
- O Some of the time
- O None of the time

- 83f. In the past 6 months, were you ever asked to keep your child home from any child care or preschool because of their behavior (things like hitting, kicking, biting, tantrums or disobeying)?
  - O This child did not attend childcare or preschool
  - O No
  - O Yes, I was told to pick up my child early on 1 or more days
  - O Yes, I had to keep my child home for 1 full day or more
  - Yes permanently, I was told my child could no longer attend this childcare center or preschool


### **THANK YOU**

Thanks again for taking the time to complete this survey! Your answers are greatly appreciated.

When you are done, please use the enclosed prepaid envelope to mail the survey to:

DataStat, 3975 Research Park Drive, Ann Arbor, MI 48108

11



lubillimbaladırıllıbladıl 12